

Impact of an updated parameterization of Elfouhaily Unified Directional Spectrum for altimeter backscattering coefficient simulation in Ka band on Wet Tropospheric Correction retrieval.

B. Picard, M. Fréry, P. Dubois (CLS)

The Wet Tropospheric Correction (WTC) retrieval algorithm developed since years in collaboration between IPSL and CLS is based on a semiempirical approach that proved to estimate a WTC with an optimal performance with respect to the quality of the altimetry system. The retrieval greatly benefits from the physic contained on one hand in ECMWF representativeness of atmospheric and surface phenomenon and on the other hand on radiative transfer model and surface roughness computation.

In the lack of a low frequency channel (18.7 GHz), the WTC estimation algorithm for bi-frequency radiometers (Sentinel-3, AltiKa) uses the altimeter backscattering coefficient (sigma0) and the sea surface temperature (SST) as sources of information on the surface emissivity contribution to the top of the atmosphere signal (Obligis 2009).

A neural network is trained on a database built with the WTC computed from ECMWF atmospheric profiles as the target, the inputs being and the temperature profile lapse rate (Gamma), the SST, the simulated brightness temperatures (TB) and the simulated sigma0.

Then, the optimal performance of the neural network is insured by both the consistency between ECMWF WTC and the simulations during the learning step and by a linear adjustment of the instrumental inputs (TB and sigma0) onto the simulations as a preliminary step of the retrieval.

This approach is applied with success on ERS-2, Envisat and Sentinel-3 at Ku-band but the performances were not as expected on AltiKa at Kaband. Previous work (Picard 2015) concluded first that the simulated sigma0 was too different from the measurements, probably due to the larger sensitivity to the surface at a shorter wavelength, and secondly that the WTC retrieved from a neural network learned on measurements almost reaches the expected performances.

Update of the simulation

The simulation of the altimeter backscaterring coefficient sigma0 at nadir is largely based on the works of T. Elfouhaily on a Unified Directional Spectrum for long and short waves (1997) and Lemaire (1998). The simulated sigma0 is proportional to the product of the effective Fresnel coefficient and the probability density function (PDF) of large wave slopes, both terms being computed from the integral of the Elhouhaily spectrum.

The following terms of the spectrum computation are reviewed and/or updated (equation numbers refer to in Elfouhaily 1997). The impact of each of these terms on the dependency of the simulated sigma0 to wind speed is analyzed and compare to the measured sigma0. -the generalized Philipps-Kitaigorodskii equilibrium range parameter in the short-wave curvature spectrum (eq. 40) was used in its linear form (eq 43). It works well for large wind speeds (larger than 6 m/s) but it fails to represent the large sigma0 values at small wind speeds. This as a limited impact on Ku band but seems critical at Ka band. The two-regime logarithmic law (eq. 44) gives better results when compared to measurements both at Ku and Ka bands.

5.2.2. Short-wave curvature spectrum. The high-frequency curvature spectrum, B_h , is expressed as

 $\alpha_m = \alpha_0$

$$B_{h} = \frac{1}{2} \alpha_{m} \frac{c_{m}}{c} F_{m}$$
(40)
$$\frac{u^{*}}{c_{m}} \qquad \alpha_{0} = 2 \times 7 \times 10^{-3} \quad c_{m} = 0.23 \text{ m/s}$$
(43)

$$\alpha_m = 10^{-2} \begin{bmatrix} \dot{1} + \ln (u^*/c_m) & \text{for } u^* < c_m \\ 1 + 3 \ln (u^*/c_m) & \text{for } u^* > c_m \end{bmatrix}$$
(44)

- the limit between these two domains corresponds to "the transition from aerodynamically smooth to rough flow with onset of increased smallscale wave breaking events" and occurs at ustar ~ c_m (~ 6.8 m/s) according to (Banner & Melville 1976). This leads to a bump on the dependency of the simulated sigma0 with wind speed that is not visible on measurements. Based on a pure empirical approach (physical explanations are still to be analyzed), we propose a new limit of ustar ~ 0.6 x c_m (~ 4.1 m/s) which reduces the bump.

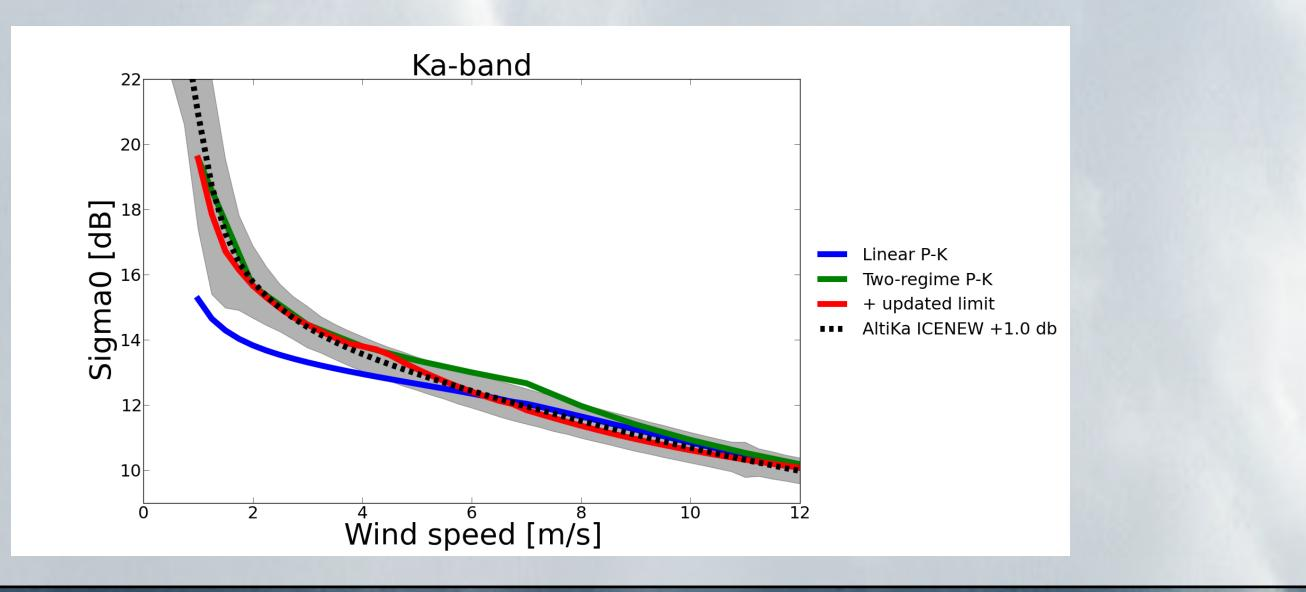
 $\alpha_m = 10^{-2} \begin{bmatrix} \dot{1} + \ln (u^*/c_m) & \text{for } u^* < 0.6 \text{ x } c_m \\ 1 + 3 \ln (u^*/c_m) & \text{for } u^* > 0.6 \text{ x } c_m \end{bmatrix}$

Comparison to measurements

We compared the simulations to AltiKa backscattering coefficient.

First, sigma0 is simply simulated for a range of wind speed.

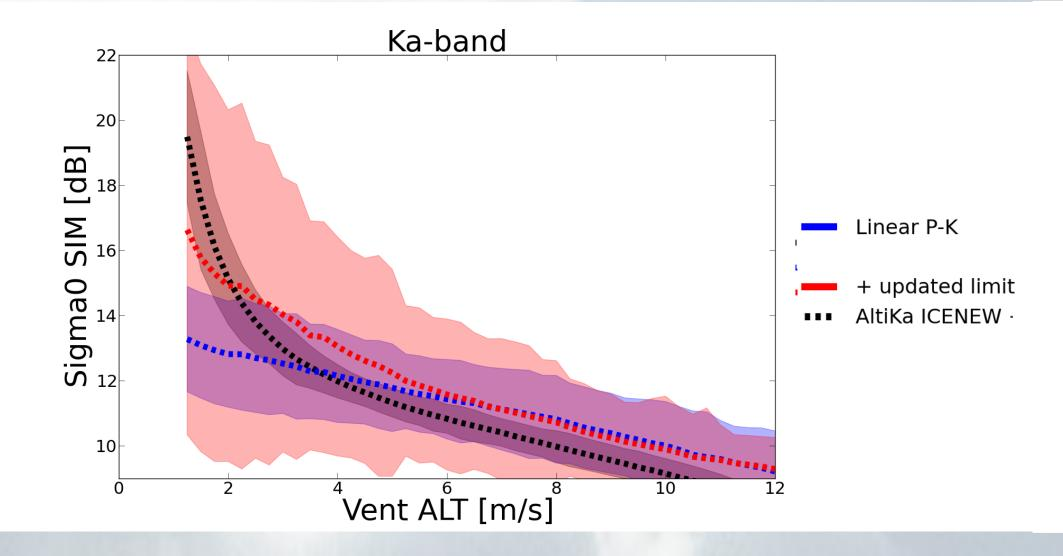
The measurements are biased by 1.0 dB to facilitate the comparison The initial simulation is clearly not accurate at low wind speed The consistency with measurements is larger with the two-regime law The bump is reduced with the updated limit on cm



Then, sigma0 is simulated using altimeter windspeed and colocated ECMWF atmopsheric situations: here, the simulated sigma0 is attenuated

The measurements here are not biased The initial simulation is clearly not accurate at low wind speed

With the updated limit, the consistency is improved but less obviously than previously and with a larger dispersion



Impact on AltiKa performances

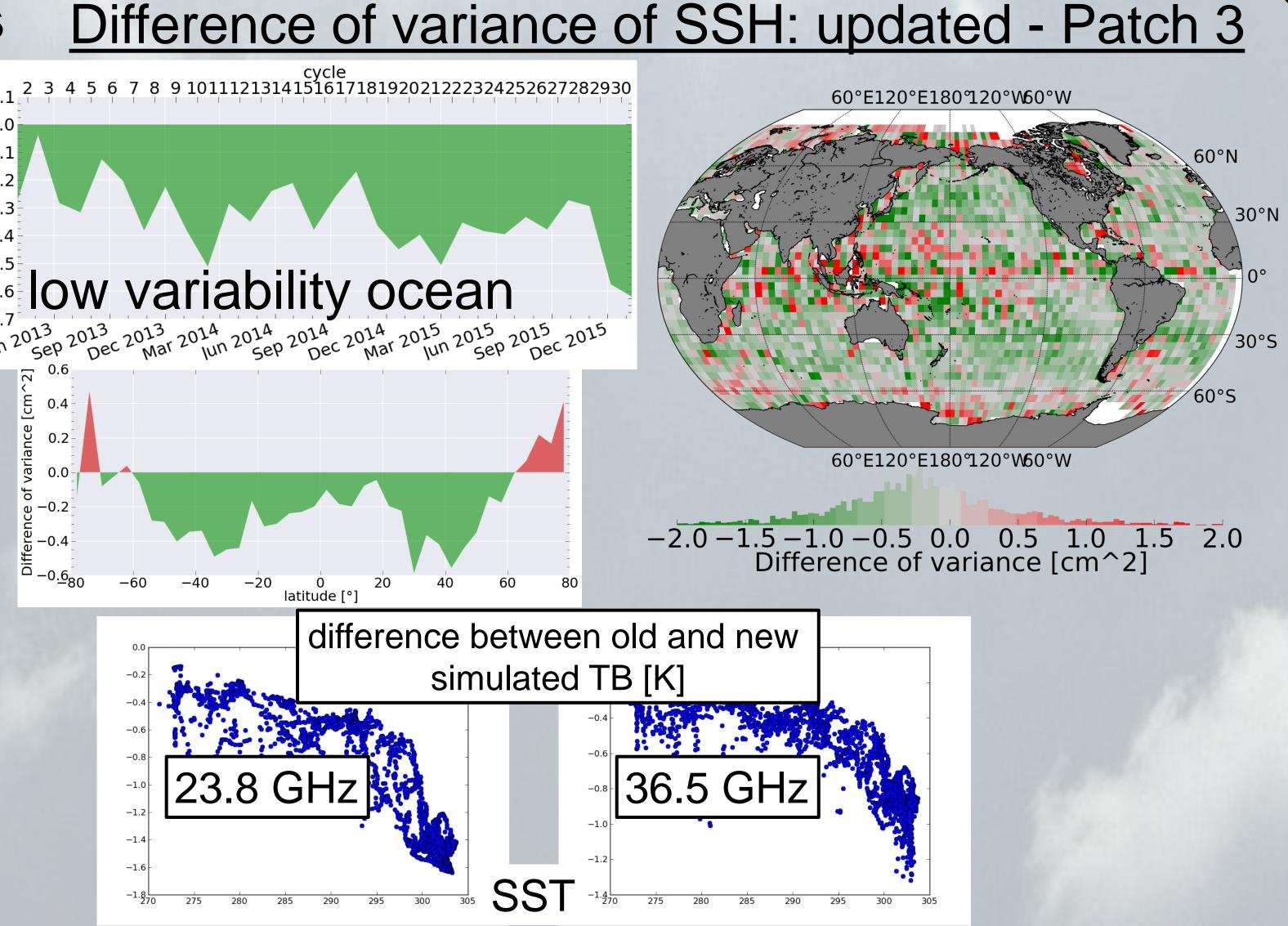
• A neural network has been learned using the new simulated sigma0

(5 inputs approaches, 2xTBs+sig0+SST+atm. lapse rate)

•The updated WTC shows a better performance than the WTC retrieved from an empirical approach ("Patch-3") (5 inputs, NN learned from measurements): -0.15 cm² (global) -0.30 cm² (low variability ocean)

•Degradation is observed on rainy situations and at high latitudes

• The simulation of the backscattering coefficient is also used to simulate bi-scattering coefficients, to compute the emissivity and then to simulate the top of atmosphere brightness temperature. The updated solution has a direct impact on TB that should be investigated (not used here)



Contact : bpicard@cls.fr

[cm

ance